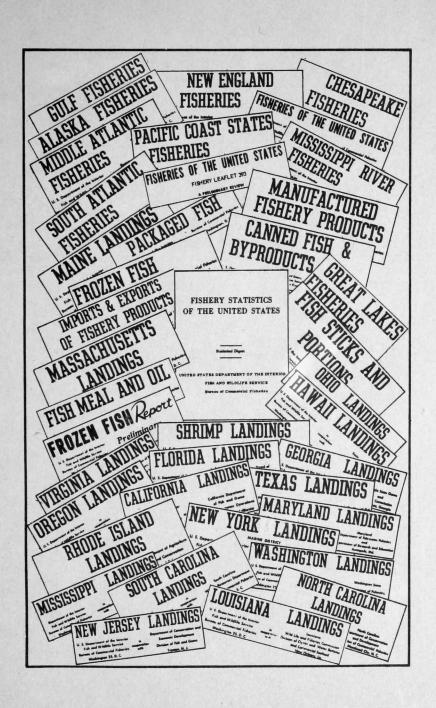
# FISHERY STATISTICAL PUBLICATIONS OF THE BUREAU OF COMMERCIAL FISHERIES



Fishery Leaflet 432 Revised

July 1960

For the past ninety years, statistics on employment in the fisheries, the volume and value of the catch, and other data on the fisheries of the United States have been assembled, published, and distributed by the Bureau of Commercial Fisheries and its predecessor organizations.

Methods used in obtaining data on the fisheries have been designed to make full use of information collected by other official organizations. When the required material is not available from these sources, Bureau representatives conduct surveys of fishermen, wholesale dealers, manufacturers, and others to obtain necessary employment, catch, manufactured products, and trade data. These statistics are integrated with and made comparable to information obtained from other official sources and released in various Bureau reports.

The Bureau's role with regard to fishery statistics is principally that of coordinating the collection of information; assembling, analyzing, publishing, and disseminating fishery data. The collection of basic operating unit and catch statistics is primarily a state function.

United States Department of the Interior, Fred A. Seaton, Secretary
Fish and Wildlife Service, Arnie J. Suomela, Commissioner
Bureau of Commercial Fisheries, Donald L. McKernan, Director

## FISHERY STATISTICAL PUBLICATIONS OF THE BUREAU OF COMMERCIAL FISHERIES

by

E. A. Power

Francis Riley

Chief, Branch of Statistics

Fishery Marketing Specialist

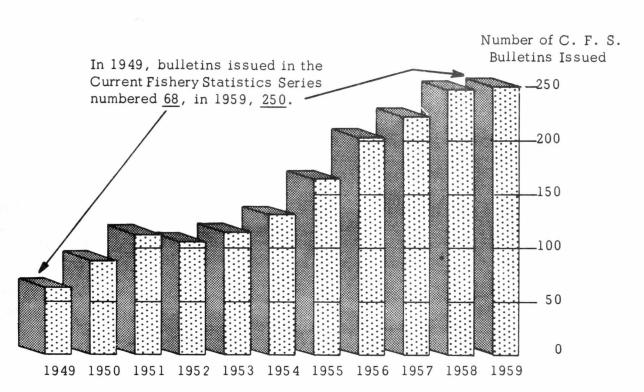
Division of Resource Development

#### CONTENTS

Introduction	1
	3
Annual Catch and Operating Units Bulletins	4
Fisheries of the United States, Fishery Leaflet 393	4
College of Charles Cha	4
- 1 - 1 Dishaping	5
and the Alberta Pichorica	5
Classical Figherias	5
Quality Picharias Picharias	6
Cold Fishering	6
Alaska Fisheries	6
Pacific Coast States Fisheries	7
Great Lakes Fisheries	7
Mississippi River Fisheries	,
Processing and Cold Storage Bulletins	7
Manufactured Fishery Products	7
Canned Fish and Byproducts	8
Frozen Fish Report Preliminary	8
Frozen Fish	8
Fish Meal and Oil	9
Packaged Fish	9
Fish Sticks and Portions	9
	1.0
Foreign Trade Bulletin	10
Imports and Exports of Fishery Products	10
Commercial Fisheries Outlook	10
Shrimp Bulletin	10
State Landings Bulletins	11
Maine Landings	12
Massachusetts Landings	12
Rhode Island Landings	12
New York Landings	12
New Jersey Landings	13
Maryland Landings	13
Virginia Landings	13
North Carolina Landings	13
South Carolina Landings	14
Georgia Landings	14
Florida Landings	14
Alabama Landings	14
Mississippi Landings	15
Louisiana Landings	15
Texas Landings	15
Hawaii Landings	15
Washington Landings	16
Oregon Landings	16

State Landings Bulletins (continued) California Landings Ohio Landings Minnesota Landings	16
Statistical Digests	18
Commercial Fisheries Review	20
Fishery Products Reports  Boston, Massachusetts, Fishery Products Report  New York, New York, Fishery Products Report  Hampton, Virginia, Fishery Products Report  New Orleans, Louisiana, Fishery Products Report  San Pedro, California, Fishery Products Report  Seattle, Washington, Fishery Products Report  Chicago, Illinois, Fishery Products Report	20 20 20 20 22 22
Additional Sources of Fishery Statistical Information	23
Fishery Market News Offices	26
Fishery Statistical Offices	27
How To Obtain Fishery Statistical Publications	28

### COVERAGE AND PUBLICATION OF FISHERY STATISTICS SHOWS LARGE INCREASE



#### INTRODUCTION

To operate efficiently, an industry must have readily available accurate and current information concerning its operations. Data on production, processing, storage, transportation, marketing, and related information provide a measure of the economic condition of an industry. Review of an industry's statistics indicates trends which assist members in arranging their activities so as to take advantage of changing business conditions. Statistics supply government with the information it requires in peacetime to assist in protecting and developing industry, and in periods of national emergencies, they are the foundation on which a government marshals its strength.

The fishing industry and the governmental agencies concerned with commercial fisheries are particularly dependent upon statistical information. The industry is widely scattered, extending throughout the country and along thousands of miles of coastlines. A large portion of the catch is taken by independent fishermen and much of it is handled through small enterprises which have little contact with other segments of the fishing business. The industry is concerned with a great diversity of local fisheries and beset with a notoriously unstable supply. With over 200 species of fish and shellfish taken commercially and with the many manufactured products prepared from these various species, it is impossible to follow trends in the fisheries without adequate statistical data. Statistical information on the economic aspects of the commercial fisheries is most important to persons engaged in the industry and governmental agencies concerned with its regulation and protection. From the biological standpoint, statistics are of great importance as basic data in creating scientifically-sound fishery management programs which will produce maximum catches without depleting stocks.

In order to supply these data, the Bureau of Commercial Fisheries conducts statistical surveys of the fisheries and assembles information collected by state fishery departments and other local, state, and Federal agencies. Information is obtained on the volume and value of the catch of each species by gear of capture and geographical areas, employment in the fisheries, the volume and value of processed fishery products, freezings and coldstorage holdings, foreign trade statistics, and related information on a monthly and annual basis. Daily, weekly, and monthly data on landings, receipts, rail and truck movements, market conditions, prices of fishery products, and other related information are collected in important fishing ports and marketing centers. The data collected in these various ways are published in a large number of daily, monthly, and annual publications of the Branch of Statistics and the Branch of Market News.

The Bureau also maintains lists of wholesale dealers and manufacturers of fishery products for each of the various producing states. The lists contain the names and addresses of fishery firms, and indicate the type of product each handles. Lists of canners of individual fishery products, manufacturers of fishery byproducts, packaged fish, fish sticks and portions, and cold-storage operators freezing and storing fish and shellfish are also maintained.

To acquaint persons interested in the fishing industry with the Statistical and Market News publications released by the Bureau of Commercial Fisheries, there is contained in the following pages, the titles of the various reports. Abrief description of the information contained in each publication and the frequency with which it is released is included.

Most of the statistical reports are distributed free to persons interested in receiving them. However, some reports must be purchased. Information on how to obtain the various reports will be found on the back page of this publication.

A photomontage of many of the reports currently released by the Branch of Statistics, Bureau of Commercial Fisheries. LE FISHERY ALASKA FISHERIES CHESAPEAKE **NEW ENGLAND** FISHERIES FISHERIES OF THE UNITED STATES MIDILE ATLANTIC PACIFIC COAST MISSISSIPP FISHERIES FISHERIES FISHERIES OF THE UNITED STATES FISHERIES FISHERY LEAFLET 393 MAINE LAMINES FISHERIES PACKAGEI FROZEN FISH IMPORTS & EXPORTS OF FISHERY PRODUCTS FISHERY STATISTICS OF THE UNITED STATES MASSACHUSETTS LANDINGS FISH MEAL AND OIL FROZEN FISH Report VIRGINIA LANDINGS SHRIMP GEORGIA OREGON LANDINGS CALIFORNIA LANDINGS SOUTH CAROLINA LANDINGS LANDINGS NORTH CAROLINA LANDINGS LANDINGS

#### ANNUAL CATCH AND OPERATING UNITS BULLETINS

Statistical surveys of the fisheries of the United States are conducted annually by the Bureau of Commercial Fisheries. However, it has been possible to conduct only nine complete surveys due to budgetary limitations. A bibliography listing the sources of historical statistics from 1880 to 1956 on the fisheries of the various regions of the United States is contained in Statistical Digest No. 43.

The first comprehensive statistical study was made for 1880 by George Brown Goode, Assistant Director of the United States National Museum while the first complete statistical canvass was made for 1908 by the Bureau of the Census. Complete surveys have since been made by the Bureau of Fisheries, the Fish and Wildlife Service, and the Bureau of Commercial Fisheries for the years 1931, 1950, and for the years 1954 to 1959, inclusive. In the years immediately preceding World War II, the annual surveys were conducted in all areas with the exception of the Mississippi River and its tributaries. During the war, due to lack of experienced personnel, it was necessary to discontinue many of the surveys. From 1941 to 1949 inclusive and for 1951, 1952, and 1953, the canvasses covered the fisheries with varying degrees of completeness. It is planned that the entire country will be covered in future surveys.

Upon completion of the surveys of the fisheries of the various sections of the country, individual sectional statistical reports are released. A summary report of the United States fisheries is published when the entire canvass is completed. Regional reports contain data for the individual states on operating units (persons employed and craft and gear engaged in the fisheries) and the poundage and value of each species taken. The United States summary report contains data on operating units; the total catch and value of fish and shellfish by regions, waters, states, and gear; and the relative volume and value of the catch by species.

The most recent national summary of fishery data available is contained in the annual leaflet "Fisheries of the United States," (FL 393) which is released in April of each year. It makes available in one publication preliminary statistical information for the preceding year on a wide variety of current fishery production, processing, and trade data with comparative data for previous years. Also shown is information on world fisheries.

The Bureau of Commercial Fisheries has in its files and in various Bureau reports or publications of other organizations a large volume of historical data on fisheries. To make the series readily available, a section has been included in the annual Statistical Digest entitled "Historical Fishery Statistics." There is published each year a listing of the titles of the series of data appearing in earlier editions. The fisheries which have been covered in this series are menhaden, oysters, Pacific sardines, Atlantic ocean perch, Pacific herring, haddock, tuna, and Atlantic cod.

\*\*\*

The following summary and sectional reports are released as soon as the data become available. These reports should not be confused with Fishery Bulletins of the Service's Publication Series.

#### FISHERIES OF THE UNITED STATES

FISHERY LEAFLET 393

A PRELIMINARY REVIEW

This is a fishery leaflet published about April 1 of each year which makes available in one report <u>preliminary</u> statistical information on the fisheries for the preceding year. This leaflet contains the most recent data available on the catch, consumption, price indexes, manufactured fishery products, value and capital investments, foreign trade, supplies of certain fishery products, world fisheries

and related information. Historical information on many phases of the domestic fisheries is included in the report. (52 pages. Issued annually. Offset process.)



#### FISHERIES OF THE UNITED STATES

U. S. Department of the Interior
Fish and Wildlife Service

Bureau of Commercial Fisheries
Washington 25, D. C.

This is an annual summary of the fisheries of the United States which contains final employment and catch statistics. It is released from ten months or more after the end of the year covered. The information contained in this report include data for the individual regions on operating units which include fishermen, craft, and gear engaged in the fisheries; and the total catch of fish

and shellfish by regions, waters, states, and gear. The report also contains data on the relative volume and value of the catch by species. A brief narrative review of the fisheries for the year and associated historical data are included in this bulletin. (15 pages. Issued annually. Offset process.)



### NEW ENGLAND FISHERIES

U. S. Department of the Interior Fish and Wildlife Service Bureau of Commercial Fisheries Washington 25, D. C. This is an annual bulletin containing data on the commercial fisheries of Maine, New Hampshire, Massachusetts, Rhode Island, and Connecticut. The New England States are the principal domestic source of the Nation's edible fresh and frozen fish. This area accounts for about a billion pounds of fishery products annually. Among the more important species landed are sea herring, industrial

items, ocean perch, haddock, whiting, flounders, northern lobsters, sea scallop meats, and clam meats. The principal manufactured fishery products produced are canned sardines, clams, and animal food; fresh and frozen fillets, sticks, portions, and sea scallops; and fish meal, oils, solubles, and homogenized-condensed fish. (7 pages. Issued annually. Offset process.)

# MIDDLE ATLANTIC FISHERIES

U. S. Department of the Interior Fish and Wildlife Service Bureau of Commercial Fisheries Washington 25, D. C. This is an annual publication containing data on the commercial fisheries of New York, New Jersey, and Delaware. The annual average catch approaches the billion-pound mark due to heavy catches of menhaden -- by far the most valuable aquatic resource of this region. The shore shellfisheries of this area also rank as important fisheries. Over 75 different varieties of fish and shellfish are taken commercially and include menhaden,

scup, flounders, sea bass, butterfish, whiting, clams, and oysters. The area is one of the largest producers of fish meal and oil and leads the country in the production of smoked fish. (5 pages. Issued annually. Offset process.)



### CHESAPEAKE FISHERIES

U. S. Department of the Interior Fish and Wildlife Service

Bureau of Commercial Fisheries Washington 25, D. C. This is an annual report containing data on the bay and ocean fisheries of Maryland and Virginia. Annual catches approximate one-half billion pounds. Receiving the drainage of the James, Susquehanna, Potomac, and York Rivers, the fertile waters of the Chesapeake Bay are widely known for continually leading in the yield of oysters and blue crabs. Menhaden production reached

about 400 million pounds in 1959 and the alewife, croaker, striped bass, spot and clam fisheries are also important to the economy of the area. Among the more important shore fishery industries in Maryland and Virginia are the packing of shucked oysters and fresh-cooked crabmeat and the manufacture of fish meal, oil, and solubles. (7 pages. Issued annually. Offset process.)



# SOUTH ATLANTIC FISHERIES

U. S. Department of the Interior Fish and Wildlife Service Bureau of Commercial Fisheries

Washington 25, D. C.

This is an annual report containing data on the commercial fisheries of North Carolina, South Carolina, Georgia, and the East Coast of Florida (including the inland lakes of Florida). The production of fishery products in this area during 1959 amounted to over 450 million pounds. Menhaden alone accounted for about 330 million pounds of the total production. Other important species taken from

South Atlantic waters are alewives, catfish and bullheads, mullet, Spanish mackerel, blue crabs, and shrimp. Packaged crab and shrimp meat and fish meal and oil are among the more important manufactured fishery items produced in this region. (9 pages. Issued annually. Offset process.)

### GULF FISHERIES

U. S. Department of the Interior Fish and Wildlife Service Bureau of Commercial Fisheries Washington 25, D. C. This is an annual report containing information on the coastal fisheries of the West Coast of Florida, Alabama, Mississippi, Louisiana, and Texas. Due to heavy catches of menhaden, the average annual take in this area has been about three-quarters of a billion pounds. Since 1947, the Gulf menhaden fishery -- previously relatively unimportant -- has expanded at a rapid rate reaching a

peak of over 750 million pounds in 1959. The shrimp industry is by far the most important commercial fishery of the Gulf States. Approximately 80 percent of the total domestic shrimp catch is produced in this locality. In addition to meal and oil, this area also manufactures such items as canned shrimp and oysters, shucked oysters, fresh-cooked crabmeat, and processed shrimp. (7 pages. Issued annually. Offset process.)



### ALASKA FISHERIES

U. S. Department of the Interior Fish and Wildlife Service Bureau of Commercial Fisheries Washington 25, D. C. This is an annual bulletin containing data on the commercial fisheries of Alaska. Waters off Alaska yield large quantities of salmon, herring, and halibut. Clams, crabs, and shrimp are also taken in considerable quantities. In 1867 the United States purchased Alaska from Russia for 7.2 million dollars. Each year the total value of the catch of fish and shellfish greatly exceeds that amount.

In 1959 -- a year of low production -- the catch was valued at nearly 29 million dollars. Among the more important manufactured fishery products from Alaska are canned salmon frozen halibut, prepared crabmeat, and herring oil and meal. A summary of data for the fisheries of Alaska is included in the bulletin, "Pacific Coast Fisheries". (8 pages. Issued annually. Offset process.)



# PACIFIC COAST STATES FISHERIES

U. S. Department of the Interior
Fish and Wildlife Service

Bureau of Commercial Fisheries Washington 25, D. C. This is an annual report containing data on the commercial fisheries of Alaska, Washington, Oregon, and California. Prior to 1959, before Alaska attained Statehood, data on the fisheries of the former Territory were not included in this report. Information on the fisheries of Alaska for the years prior to 1959 will be found in the bulletin "Alaska Fisheries" or in reports in the Statistical Digest Series.

The Pacific Coast States are famous for their productions of tuna, salmon, sea herring, Pacific sardines and mackerels, halibut, Dungeness and king crabs, and Pacific shrimp. However, largely as a result of the decline in the sardine and salmon fisheries, the Pacific Coast States have failed to hold their relative position in the United States fisheries and production has been below that of prewar years. Great quantities of fresh and frozen packaged fish and shellfish; canned tuna, salmon, and animal food; and meal and oil are manufactured in the Pacific Coast States. (9 pages. Issued annually. Offset process.)

### GREAT LAKES FISHERIES

U. S. Department of the Interior Fish and Wildlife Service Bureau of Commercial Fisheries Washington 25, D. C. This is an annual bulletin containing data on the fisheries of the Great Lakes, Lake St. Clair, and the International Lakes of Northern Minnesota. Canadian catch data by lakes are included. During recent years the United States production of fishery products from the lakes has totaled about 75 million pounds. The summaries contained in this publication include the catch by states and the catch by

lakes and states. Michigan, Ohio, and Wisconsinhave been the leading producers of fishery products from the Great Lakes in recent years while the greatest percentage of the catch has come from Lake Michigan and Lake Erie. (11 pages. Issued annually. Offset process.)



## MISSISSIPPI RIVER FISHERIES

U. 5 Department of the Interio
Fish and Wildlife Service

Bureau of Commercial Fisheries Washington 25, D. C. This is an annual report containing data on the fisheries of the extensive Mississippi River drainage area. Due to budgetary limitations, only a few complete surveys were completed prior to 1954. Since 1954, however, complete surveys have been made each year and it is anticipated that these studies will be continued. In 1958, the catch in this great watershed amounted to 75 million pounds

valued at over 7 million dollars. Nineteen states contributed to this yield. Principal species harvested were buffalofish, carp, catfish, sheepshead, and mussel shells. The Mississippi and the Tennessee Rivers were the leading producing waters while Wisconsin, Louisiana, and Minnesota led all other states in volume of production. (7 pages. Issued annually. Offset process.)



PROCESSING AND COLD STORAGE BULLETINS

# MANUFACTURED FISHERY PRODUCTS

U. S. Department of the Interior Fish and Wildlife Service Bureau of Commercial Fisheries Washington 25, D: C.

at the production point was 795 million dollars. (7 pages. Issued annually. Offset process.)

This is an annual bulletin giving the total production and value of manufactured fishery products — canned, fresh and frozen packaged, cured, and byproducts. All items are classified by species and type of product. Included are data on the total yield and value of the production for each commodity. In 1958, the total value (gross amount) of all manufactured fishery products to the producer

# CANNED FISH & BYPRODUCTS

U. S. Department of the Interior
Fish and Wildlife Service

United States, American Samoa, Puerto Rico

Bureau of Commercial Fisheries Washington 25, D. C. This is an annual bulletin giving a summary of the production and value of canned fish and shellfish and fishery byproducts (meal, oil, shell products, seaweed products, etc.). The statistical information is preceded by a textual analysis of the industry's activities. Tabulations on the canned products are shown by type of commodity, can size, and area of production while data

on byproducts are presented by commodity and area of production. Information is included on the number of plants preparing individual products. Historical summaries are shown for the more important manufactured commodities. (21 pages. Issued annually. Offset process.)



### FROZEN FISH Report

U. S. Department of the Interior Fish and Wildlife Service Bureau of Commercial Fisheries Washington 25, D. C. **Preliminary** 

The preliminary frozen fish report is issued on the 15th of each month and contains data on the freezings and holdings of fish and shellfish. Included in this bulletin is a summary of Canadian cold-storage holdings. A summary of domestic and Canadian holdings, by months, for the current and previous year is also shown. This monthly report covers the domestic production and storage of fro-

zen fishery products in approximately 281 cold-storage plants. The publication is available about two weeks in advance of the more detailed data published in Frozen Fish which is described in the following paragraph. (2 pages. Issued monthly. Mimeographed.)



### FROZEN FISH

U. S. Department of the Interior Fish and Wildlife Service Bureau of Commercial Fisheries Washington 25, D. C. The monthly and annual Frozen Fish bulletins contain summaries of freezings and holdings of fishery products by species and geographical sections, with comparisons for previous periods. The monthly reports also include Canadian cold-storage data and other information related to the frozen fish trade. The annual report gives historical summaries of freezings and holdings of fishery products,

data on imports of fresh and frozen fishery products, and a directory of cold-storage plants engaged in handling fishery products. (Monthly report, 8 pages. Annual report, 14 pages. Offset process.)

### FISH MEAL AND OIL

Fish and Wildlife Service

of Commercial Fisheries Washington 25, D. C.

This is a monthly summary of the domestic production of fish and marine-animal meal, oil, solubles, and homogenized-condensed fish. Cumulative and comparative totals are carried monthly and historical summaries are often shown. These bulletins contain complete data on the production of fish oils, but do not include information on the yield of fish-liver oils. Data on the yield of meal

and scrap represent information from firms normally accounting for 92 percent of the total production. Summaries of data on imports and exports of fish meal, solubles, and fish and marine-animal oils are also contained in this report. An annual bulletin containing revised data is released soon after the end of the year. (Monthly report, 2 pages. Annual report, 4 pages. Offset process.)



### CKAGED

Fish and Wildlife Service

Washington D C

This is an annual summary containing information on the production and value of fresh and frozen packaged fillets and steaks. The data are shown according to the type of product, species, and area of production. Comparative data for the previous year are included. The bulletin contains information on the annual production of consumer packages of certain seafoods and monthly data on

Historical statistics on the production of groundfish (including fish sticks and portions. Atlantic ocean perch) fillets and steaks are included in this report. (4 pages. Issued annually. Offset process.)



# FISH STICKS AND

U. S. Department of the Interior Fish and Wildlife Service

**Bureau of Commercial Fisheries** Washington 25, D. C.

This is a quarterly and annual bulletin giving data on the production and value of cooked and raw fish sticks, breaded cooked and raw fish portions, and unbreaded fish portions. The quarterly report covers production for each month of a three-month period. The annual report summarizes the year's data. Production and number of firms pro-

ducing by area are given. This bulletin also contains cumulative data by months and comparative figures for previous years. (3 pages. Issued quarterly and annually. Offset process.)


## IMPORTS & FXPORTS OF FISHERY PRODUCTS

U. S. Department of the Interior Fish and Wildlife Service Bureau of Commercial Fisheries Washington 25, D. C. This is an annual report containing data on the United States foreign trade in fishery products. The bulletin lists the quantity and value of each item of fishery product imported or exported. Both edible and non-edible commodities are included. The data published on imports represent those products entered for consumption. The report contains comparative figures for the previous four years

and a historical summary of imports and exports of fishery products. (10 pages. Issued annually. Offset process.)



COMMERCIAL FISHERIES OUTLOOK



### COMMERCIAL FISHERIES OUTLOOK

This is a quarterly bulletin which fore-casts trends and conditions in the fishing industry. Contained in this report are charts, graphs, and textual reviews on production, prices, demand, and marketing trends of selected fishery products. Data on production, cold-storage, holdings, imports, exports, and many other factors are covered. In addition to information about fishery products, the re-

port contains brief summaries regarding general economic conditions and data on competitive products. (45 pages. Issued quarterly. Offset process.)



SHRIMP BULLETIN

### SHRIMP LANDINGS

U. S. Department of the Interior Fish and Wildlife Service Bureau of Commercial Fisheries Washington 25, D. C.

in cooperation with Fishery Agencies of North Carolina, South Carolina, Georgia, Florida, Alabama, Mississippi, Louisiano, and Texas This is a monthly and annual bulletin. The monthly report contains data on landings of shrimp by species, size, and value for each South Atlantic and Gulf of Mexico State. In addition, there is a summary of the Gulf States catch of shrimp by area, depth, species, and size. The annual report contains all of these data by months and states together with various graphic presentations. Additional detailed in-

formation listing the Gulf catch for each species and size by area of capture and depth of water in which caught is assembled for the use of research workers and others. (Monthly report, 6 pages. Annual report, 21 pages. Offset process.)

#### STATE LANDINGS BULLETINS

Current information on the commercial yield of fishery products is provided in a series of monthly and annual landings bulletins published cooperatively by the Branch of Statistics, Bureau of Commercial Fisheries, and State Fishery Departments. Since 1945 the number of fishery landings bulletins released by the Bureau has increased from one to twenty-one. In addition to these publications, statistics on the production of menhaden and Alaska herring are obtained for the monthly meal and oil bulletin and on the pack of canned salmon in Alaska for the weekly Alaska salmon pack report. Additional information on landings in Washington and Oregon is published in the daily Fishery Products Reports released by the Bureau's Seattle Fishery Market News Office and the Bureau receives monthly tabulations on Hawaii catch statistics.

Data on over 97 percent of the total domestic catch of fish and shellfish are now collected on a current basis. The statistical information in the reports varies considerably depending upon the information available, but each contains information on the volume of landings by species in the individual states and some indicate the value of the landings. The bulletins for some states also include the catch by gear, county or district of landing, and the area of capture.

States for which monthly and annual bulletins are released and the date publication began, are as follows:

State	Publication
رسدن آباد	began
Maine	July 1946
Massachusetts	<u>1</u> /January 1947
Rhode Island	January 1954
New York	January 1954
New Jersey	January 1952
Maryland	January 1960
Virginia	January 1960
North Carolina	June 1955
South Carolina	January 1957
Georgia	January 1956
Florida	September 1950
Alabama	<u>2</u> /September 1950
Mississippi	January 1950
Louisiana	June 1954
Texas	September 1949
Washington	1960 (Annual)
Oregon	1960 (Annual)
California	January 1955
Hawaii	1960 (Annual)
Ohio	March 1956
Minnesota	January 1960

Data on monthly landings at certain Massachusetts ports for the years 1898 to 1946 were published under several titles, among these, the most recent were "Landings at Certain New England Ports" and "Landings at Certain Massachusetts Ports".

<sup>2/</sup> Publication was discontined from January 1952 through March 1954.

### MAINE LANDINGS

U. S. Department of the Interior

Fish and Wildlife Service

Bureau of Commercial Fisheries

Washington 25, D. C.

in cooperation with Department of Sea

and Shore Fisheries

Augusta, Maine

The monthly and annual bulletins contain summaries of commercial landings of marine products in Maine. The monthly bulletin includes data on the landings by species and gear for the current month and the cumulative total for the year with comparative data for the previous year. The annual bulletin by months contains information on the landings by species and months. The annual bulletin

by counties lists the landings by species, county, and gear. Beginning with 1959, the latter report also contains information on the commercial catch by area and subarea. (Monthly report, 3 pages. Annual report, by months, 6 pages. Annual report, by county, gear, and subarea, 11 pages. Offset process.)

### MASSACHUSETTS LANDINGS

U. S. Department of the Interior Fish and Wildlife Service Bureau of Commercial Fisheries Washington 25, D. C. The monthly and annual bulletins contain summaries of commercial landings of fishery products at Boston, Gloucester, New Bedford, and other Massachusetts ports. The monthly report includes data on the poundage landed and prices received by the fishermen for each species at the individual ports, and a summary of landings by species and area of capture. The annual report, by ports, contains a sum-

mary for each port showing monthly landings and value by species. The annual report, by gear and subarea, contains a summary of landings by species, gear, and area of capture for all ports combined. Additional detailed data on the catch landed at Massachusetts Ports are assembled for research workers concerned with the fisheries of the North Atlantic. (Monthly report, 5 pages. Annual report, by ports, 16 pages. Annual report, by gear and subarea, 16 pages. Offset process.)

### RHODE ISLAND LANDINGS

U. S. Department of the Interior
Fish and Wildlife Service
Bureau of Commercial Fisheries

Washington 25, D. C.

in cooperation with Department of Agriculture and Conservation Division of Fish and Game

Providence, Rhode Island

and months. Comparative data for the previous Annual report, 7 pages. Offset process.)

The monthly and annual bulletins contain data on the commercial landings of fish and shellfish in the coastal area of Rhode Island. The monthly bulletin includes data on the landings by species and gear for the current month and the cumulative total for the year with comparative data for the previous year. The annual bulletin contains information on the catch by gear and the catch and value by species year are included. (Monthly report, 3 pages.

### **NEW YORK LANDINGS**

MARINE DISTRICT

U. S. Department of the Interior
Fish and Wildlife Service

**Bureau of Commercial Fisheries** 

Washington 25, D. C.

cooperation with Conservation Department

Bureau of Marine Fisheries

Freeport, N. Y.

The monthly and annual bulletins contain data on the commercial landings of fish and shellfish in the coastal areas of New York. The monthly bulletin includes data on landings by species and gear and by species and area. Also shown are totals by species for the month and cumulative totals for the current year and the previous year. The annual bulletin contains statistics on the landings of the various

species by mont!, gear, and area. Comparative data for the previous year are included. (Monthly report, 4 pages. Annual report, 8 pages. Offset process.)

#### NEW JERSEY LANDINGS

U. S. Department of the Interior Fish and Wildlife Service Bureau of Commercial Fisheries Washington 25, D. C.

Department of Conservation and **Economic Development** Division of Fish and Game Trenton, N. J.

The monthly and annual bulletins contain data on the volume and value of the commercial landings of fish and shellfish in the coastal areas of New Jersey. The monthly bulletin contains statistics on the landings by species and by county. Cumulative data for the year, as well as comparative data for the preceding year are listed for each species. The annual bulletin contains information on the landings

by months and comparative data for the previous year. (Monthly report, 3 pages. Annual report, 6 pages. Offset process.)

 $\propto$ 

### ARYLAND LANDINGS

U. S. Department of the Interior Fish and Wildlife Service **Bureau of Commercial Fisheries** Washington 25, D. C.

Department of Tidewater Fisherie and

Department of Research and Education Annapahs, Md

The monthly and annual bulletins contain summaries of commercial fish and shellfish landings in Maryland. The landings are shown separately for ports on the Atlantic Coast, on the Potomac, and the Chesapeake Bay and tributaries which drain into the Bay. The reports include data on the poundage landed and the amount received by the fishermen for each species by areas. The bulletins also give

cumulative totals for the year with comparative data for the previous year. (Monthly report, 3 pages. Annual report, 5 pages. Offset process.)

 $\propto$ 

#### RGINIA LAND

Fish and Wildlife Service **Bureau of Commercial Fisheries** Washington 25, D. C.

cooperation with

Newport News, and

Virginia Fisheries Laboratory Gloucester Point

the previous year. (Monthly report, 3 pages. Annual report, 5 pages. Offset process.)

The monthly and annual bulletins contain summaries of commercial fish and shellfish landings in Virginia. Landings data are shown separately for the Atlantic Ocean, Chesapeake Bay, the Chesapeake Bay tributaries excluding the Potomac River, and the Potomac River and its tributaries. The reports include data on the poundage landed and the amount received by the fishermen for each species by areas. The bulletins also contain cumulative totals for the year with comparative data for

## NORTH CAROLINA

U. S. Department of the Interior Fish and Wildlife Service Bureau of Commercial Fisheries Washington 25, D. C.

North Carolina artment of Conservation and Development Division of Commercial Fisheries Morehead City, N. C.

report, 6 pages. Offset process.)

The monthly and annual bulletins contain data on the commercial landings of fish and shellfish in the coastal area of North Carolina. The monthly bulletin lists landings by species and county, with cumulative and comparative data for the current and previous year. An annual bulletin is published showing the commercial catch by species, county, and months. (Monthly report, 4 pages. Annual

## SOUTH CAROLINA LANDINGS

U. S. Department of the Interior Fish and Wildlife Service Bureau of Commercial Fisheries Washington 25, D. C.

in ooperation with South Carolina
Wildlife Resources Department
Division of Commercial Fisheries
Charleston, S. C.

set process.)

The monthly and annual bulletins contain data on the commercial landings of fish and shellfish in the coastal area of South Carolina. The monthly bulletin lists landings by species and districts with cumulative and comparative data for the current and previous year. An annual bulletin is published giving the catch by species, districts, and months. (Monthly report, 2 pages. Annual report, 6 pages. Off-

### GEORGIA LANDINGS

U. S. Department of the Interior Fish and Wildlife Service Bureau of Commercial Fisheries Washington 25, D. C.

peration

Georgia State Game and Fish Commission Atlanta, Georgia The monthly and annual bulletins contain data on the commercial landings of fish and shellfish in the coastal area of Georgia. The monthly bulletin contains data on the landings by species and districts. Cumulative totals for the year with comparative data for the previous year are also shown. The annual report contains statistics on the landings by species and districts and by months. Comparative

data for the previous year are included. (Monthly report, 2 pages. Annual report, 3 pages. Offset process.)

~ ~

### FLORIDA LANDINGS

U. S. Department of the Interior Fish and Wildlife Service Bureau of Commercial Fisheries Washington 25, D. C. in cooperation with Florida State Board of Conservation, Tallahassee, Fla. and Marine Laboratory, University of Miami The monthly and annual bulletins contain data on the commercial landings of fish and shellfish in the coastal area of Florida. The monthly bulletin contains data on the landings by species and county. Data on landings by districts (East and West Coast), cumulative figures, and comparative statistics for the preceding year are also listed by species. The annual report includes data on landings by

months. (Monthly report, 6 pages. Annual report, 10 pages. Offset process.)

### ALABAMA LANDINGS

U. S. Department of the Interior Fish and Wildlife Service Bureau of Commercial Fisheries Washington 25, D. C.

in cooperation with Alabama Department

of Conservation

Montgomery 4, Alabama

The monthly and annual bulletins contain data on the commercial landings of fish and shellfish in the coastal area of Alabama. The monthly bulletin contains data on the catch by species and area. Cumulative data for the year and comparative data for the previous year are also shown for each species. The annual report contains landings by species and area by months. Comparative data for the

previous year are also included. (Monthly report, 2 pages. Annual report, 4 pages. Offset process.)

### MISSISSIPPI LANDINGS

Department of the Interior Fish and Wildlife Service Bureau of Commercial Fisheries Washington 25, D. C.

in cooperation with Mississippi Marine Conservation

Biloxi, Mississippi

The monthly and annual bulletins contain data on the commercial landings of fish and shellfish in the coastal area of Mississippi. The monthly bulletin contains information on the landings by species and county. Cumulative data for the year, as well as comparative data for the preceding year are listed for each species. The annual bulletin contains data on the catch by species and county and

by months. Comparative data for the previous year are included. (Monthly report, 2 pages. Annual report, 3 pages. Offset process.)

ox ox

a a

#### LOUISIANA

LANDINGS

U. S. Department of the Interior Fish and Wildlife Service Bureau of Commercial Fisheries Washington 25, D. C.

in Wild Life and Fisheries Commission
cooperation Division of Oyster and Water Bottoms
with and Commercial Seafood
New Orleans, La.

report, 4 pages. Offset process.)

The monthly and annual bulletins contain data on the commercial landings of fish and shellfish in the four fishing districts of Louisiana. The monthly bulletin lists landings by species and districts with cumulative and comparative data for the current and previous year. The annual bulletin contains figures on the catch by species and districts and by months. (Monthly report, 2 pages. Annual

### TEXAS LANDINGS

U. S. Department of the Interior
Fish and Wildlife Service cooperation
Bureau of Commercial Fisheries
Washington 25, D. C.

Texas Game and Fish

Commission

Austin, Texas

The monthly bulletins contain data on the commercial landings of fish and shellfish in the coastal area of Texas. The bulletin contains information on the catch by species, gear, area, and district. Cumulative data for the year and comparative data for the previous year are also listed for each species. (Monthly report, 3 pages. No annual report. Offset process.)

### HAWAII LANDINGS

U. S. Department of the Interior Fish and Wildlife Service Bureau of Commercial Fisheries Washington 25, D. C.

in cooperation with Department of Agriculture and Conservation Division of Fish and Game Honolulu, Hawaii This is an annual state landings bulletin containing data on the catch and value of fish and shellfish, by months, in Hawaii. English and Hawaiian names of each species are shown. The data are presented in two categories — the ocean catch and the pond (salt-water) catch. A monthly report on Hawaiian landings is prepared by the State Board of Commissioners of Agriculture and Forestry, Division of Fish and

Game. These tabulations are not released for general distribution. However, they are available upon request to interested federal and state agencies and industry organizations. (Annual, 6 pages. Offset process.)

a d

### SHINGTON LANDINGS

II S Department of the Interior Fish and Wildlife Service **Bureau of Commercial Fisheries** Washington 25, D D. C.

cooperation with

Washington State Department of Fisheries, Seattle, Washington

Bureau's Seattle Fishery Market News Office.

This is an annual state landings bulleting giving data on the landings of fish and shellfish at Washington ports. The bulletin contains information on the landings and value of each species with comparative data for the previous year. Data on monthly landings of fishery products in Washington are published in the Fishery Products Reports released by the (Annual report, 2 pages. Offset process.)

### OREGON LANDINGS

U. S. Department of the Interior Fish and Wildlife Service Bureau of Commercial Fisheries Washington 25, D. C.

cooperation

Oregon Fish

Commission

Portland, Oregon

This is an annual state landings bulleting giving data on the landings of fish and shellfish at Oregon ports. The bulletin contains figures on the landings and value by species and gives comparative data for the previous year. Data on monthly landings of fishery products in Oregon are published in the Fishery Products Reports released by the Bureau's Seattle Fishery Market News Office. The data

have been published in these reports since the mid-1940's. (Annual report, 2 pages. Offset process.)

od od

### CALIFORNIA LANDINGS

U. S. Department of the Interior Fish and Wildlife Service **Bureau of Commercial Fisheries** Washington 25, D. C.

California Department of Fish and Game

Marine Resources Operations Terminal Island, California

The monthly bulletins contain data on the commercial catch of fish and shellfish in the coastal area of California. These reports carry data on the landings of marine fishery products by fishing regions, the boundaries of which are shown on a map also in this bulletin. Cumulative and comparative totals by species are carried monthly. There is also a table showing frozen tuna imports into California for the

current month with cumulative and comparative data. (Monthly report, 4 pages. No annual report. Offset process.)

00

#### **LANDINGS**

U. S. Department of the Interior Fish and Wildlife Service Sureau of Commercial Fisheries Washington 25, D. C.

Ohio Department of Natura Resources Division of Wildlife Section of Fish Manage Columbus, Ohio

The monthly bulletins contain data on the landings of fishery products at Ohio ports on Lake Erie. However, since the Ohio fishing season in Lake Erie extends from March 15 through December, the reports are not released for the months of January and February. The monthly bulletin gives information on the landings of fishery products from Lake Erie by fishing regions. Cumulative totals and compara-(Monthly report, 2 pages. No annual report.

tive totals by species are carried monthly. Offset process.)

### MINNESOTA LANDINGS

in cooperation

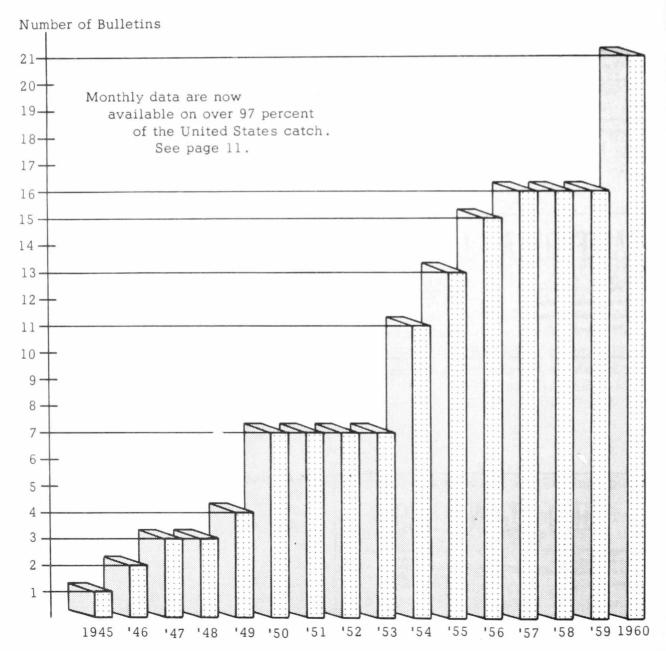
U. S. Department of the Interior Fish and Wildlife Service Bureau of Commercial Fisheries Washington 25, D. C.

Minnesota Department with of Conservation Division of Game and Fish Bureau of Research and Planning St. Paul, Minnesota

The monthly and annual bulletins contain summaries of commercial landings of fishery products at Minnesota ports on Lake Superior. The monthly bulletin contains data on the landings of fishery products by species and fishing areas. The boundaries of these areas are shown on a map also in this bulletin. Cummlative and comparative totals by species are carried monthly. The annual bulletin contains data on the catch by species. Index of abundance is listed for the gill-net fishery.

(Monthly report, 1 page. Annual report, 2 pages. Offset process.)

#### INCREASE IN THE NUMBER OF MONTHLY STATE LANDINGS BULLETINS



### FISHERY STATISTICS OF THE UNITED STATES

STATISTICAL DIGEST

United States Department of the Interior Fish and Wildlife Service Bureau of Commercial Fisheries

This is an annual publication of over 400 pages containing detailed statistics, analytic textual reviews, and graphic presentations on the commercial fisheries of the United States. Included are data on the quantity and value of the commercial yield of fishery products by states, regions, waters, and gear; and the number of persons and operating units engaged in the fisheries. The publication contains a review of certain major fisheries and in addition, detailed information is presented on the relative volume and value of the catch by species, total catch on a live weight basis, the catch taken off foreign coasts, and landings, at certain important fishing ports. Statistics on manufactured fishery products, the frozen fishery trade, the foreign fishery trade, and on world fisheries are included. Beginning with the 1951 Digest, a section entitled "Historical Fishery Statistics" which includes complete historical information on selected species hasbeen carried. A seven-page glossary of common and scientific names and an

eighteen-page pictorial section of the fish, shellfish, and other aquatic products taken by United States fishermen are included in this report. Every five years there is carried historical data of the various regions of the United States for the years from 1880 to the present time. The catch covering the United States by counties is another special feature that is also published every five years. Copies of Fishery Statistics of the United States for the various years may be purchased from the Superintendent of Documents, U. S. Government Printing Office, Washington 25, D. C. (400 pages. Issued annually. Offset process.)

### ALASKA FISHERY AND FUR-SEAL INDUSTRIES

STATISTICAL DIGEST

United States Department of the Interior
Fish and Wildlife Service
Bureau of Commercial Fisheries

This is an annual report of approximately 75 pages containing detailed information on the fisheries of Alaska and the fur-seal industry of the Priblof Islands. This report includes statistics on employment in the fisheries of Alaska, the catch of fish products, and the production of manufactured fishery products. Data concerning the fur-seal industry of the Priblof Islands include information on the administration of the Islands, the taking of fur-seal skins, the sale of seal and fox skins, and the annual count of the bull seals. Copies of Alaska Fishery and Fur-Seal Industries for the various years may be purchased from the Superintendent of Documents, U.S. Government Printing Office, Washington 25, D. C. (75 pages. Issued annually. Printed.)

A photomontage of many of the reports currently released by the Branch of Market News, Bureau of Commercial Fisheries. Tides Thursday
Sandy Hook E.S.T.
High A.M. P.M.
Peathor Bana. B.50
Clear 560 CHITED STATES DEPAIRED OF THE INTENTION OF COMMERCE ALL PROMISES OF COMMERCE ALL PROMISES OF THE INTENTION O Pr1., Nay 27, 1960 Chiese otherwise Cocces, and societies Property Cocces, and societies Cocces, and societ PISKERT PRODUCTS REPORT N-102 Market News Leaflet 10 TIDES TUSSDAY, EST A.M. 3:23 ELOW 9:11 9:28 Washington 25, D. C. Market News Leaflet January 1960 CALIFORNIA FISHERIES, 1959 SWEDISH FISHERIES FOR 1958 DANISH FISHERIES, 1959 Washington 25, D.C. the Interior ine Interiore Service
Service Service
Service Service Service PERUVIAN FISHERIES, 1959 sa des Coparment or the Interior And Service NEW ENGLAND FISHERIES -- ANNUAL SUMMARY Market News Service LANDINGS, ASCEPTS, AND VALUE OF FIG. SEATTLE AND ASTORIA 1959 2252 RECEIPTS OF FRESH AND FROZEN FISHERY PROD Pour pages - page I Meather at 8,00 A.M. 950 Cloudy Thurs., May 26, 1900 ost Office Building in Pedro, California 12-334 letype in 3034 letype in 3034 letype in 5034 let United States Department of the Inter-Fish and Wildlife Service Bureau of Commercial Fisheries Market News Service NEW YORK CITY'S FULTON FISH WARKET  $rac{ND}{PRODUCTS} rac{PRODUCTS}{AT} rac{ATCHICAGO}{NOTION NOTION NOTICE NOTION NOTICE NOTION NOTICE NO$ COMMERCIAL REVIEW Fish and Wildlife Service, Arnie J. Soumela, Commis A SELLING THE TABLE OF THE TABL WHITED STATES DEPARTMENT OF THE DETRICOR SURLAY OF COMMUNICAL PINCENDED Division of Resource Development MARKET RENS SERVICE STATES DEPARTMENT OF THE INTERIOR AND WILDLIFE SERVICE Market News Leaflet 13 Bureau of Commercial Pisheries MARKET NEWS SERVICE INDIA'S FISHERIES, 1958 Selected Areas of MEXICAN FISHERIES, 1958 Alaha Florida Louisiana Mississippi Texas Thurs., May 25, 1960 in the star 8:00 a.m. 670 Fartly sloudy with hase D STATES DEPLETMENT OF THE STATES FEEL AND "TILLIFE SENTICE FEEL AND "TILLIFE SENTICE STREET OF COMPANIES SENTICE MAKET TEMPS SENTICE rel. Main 2-0740 or 1 reletype 38-211 Pier 42, South ARATTLE 4, WASHINGTON s othervise As Reported To: S FISHERY MARKET MEMS OFFICE FISH and WILDLIFE SERVICE United States Department of Washington, D.C. garless POUIDS et 15 ESE TRAWLING OPERATIONS IN THE EASTERN BERING SEA February 1960 UNITED KINGDOM'S FISHING INDUSTRY, 1958-1959 PRODUCTION OF TISHERY PRODUCTS
IN SELECTED 1925 OF CAROLINA
THE SELECTED 1925 OF CAROLINA
WITH THE PRODUCTS TO
HAMPTON FISHERY MAKET NEWS OFFICE Tel. Pinancial 6-7266 - Tel CG-1426 7265 W. Washington St. Chicago 6, Illinois SPANISH FISH AND SHELLFISH INDUSTRY, 1958 Four Fages - Page 1 Vesther - 7:30 A M 72° Clear Ved., June 1, 1960 NONTHLY SUMMARY OF CHICAGO'S IMPOLESALE MARKET FRESH AND PROZER FISHERY PRODUCTS RECRIPTS AND PRICES UNITED STATES DEPARTMENT OF THE INTERIOR
BUREAU OF COMMERCIAL FISHERIES
BUREAU of RESOURCE Development
Division of Resource Development
MARKET NEWS SERVICE UNITED STATES DEVARTMENT OF THE I.
BUREAU OF CONDENCIAL PLENERAL
BUREAU OF RESOURCE Development
Division of Resource SERVICE CHITED STATES REPAYERET OF THE ESTREET OF THE ESTREETS BUTLETON OF CORRESPONDED BY A LEGISLE BUTLET NO LABOURS OF PLEASE NEW ENGLAND FISHERIES -- MONTHLY SUMMARY Summaries and Analyses of Landings, Prices, Imports, Stocks, and Market Trends for Fishery Products at the Principal New England Fishery Ports APRIL 1960 OUTS OF MEXICO WOMENLY LANGUAGE, SOUR OF PERIOD WOMEN'S OF PERSONS PRO CALIFORNIA PINNERY PRODUCTS MONTHLY SU K 3-3360 or KAMP. VA. KING SLYNO VINGINIA Tel. Elpress 2411 Extension 5151 509-611 Federal Bldg. 500 South Street New Orleans 12, La. TELETYPE R 10 South E Unless otherwise noted, all serkions refer to HISSISSIPPI, LOUISIANA, and TRIAS. Includes comm and canners. Selected areas covered are all list of the areas which reported landings are

### COMMERCIAL DEVIEW

This is a monthly publication containing compilations of developments and trends in the fishery industries in the United States and foreign countries. Each issue contains technical and popular articles on all phases of the fisheries from catching to landing and processing to marketing. Included are current statistics on the landings, production, and manufactured fishery commodities. The pub-

lication also contains information on government activities, orders, and announcements; new publications; and many other notes on the fishery industries. Separates or reprints of the feature articles are available upon request. (100 pages. Issued monthly. Offset process.)

#### FISHERY PRODUCTS REPORTS

Fishery Market News Service offices located in seven of the important fish-producing and distributing centers issue daily "Fishery Products Reports." The reports contain fishery information; landings, receipts, shipments, and prices; cold-storage movement; production of manufactured commodities; imports; government orders and announcements; and other information of interest to the fishing and allied industries, government agencies, and others. Weekly prices on frozen fillets, fish sticks, shrimp, and specialties are reported by the Boston, New York, San Pedro, and Chicago offices. Weekly prices on canned fishery products are reported by the New York, Seattle, and San Pedro offices. Weekly prices on fish meal, oil, and solubles are reported by all offices. Some of the Market News offices issue explanatory statements which give details on the content of the daily reports and the source of the information reported.

Monthly and annual summaries which are compilations of most of the information published in the daily reports are issued by all offices. In addition, periodic reports and summaries are issued for one fishery or one phase of the fishing industry. Some of the Market News field offices also issue lists of brokers and importers, giving the name and address of the firms and the products which these particular firms handle. Information on how to obtain the various "Fishery Products Reports" will be found on the back page of this publication.

Tides Thursday E. S. T.	UNITED STATES DEPARTMENT OF THE INTERIOR	Four Pages - 1
A.M. P.M.	BUREAU OF COMMERCIAL FISHERIES	Tel. LIberty 2-1513 or 4
High 3:15 3:52	Division of Resource Development	Teletype - BS 130
Low 9:41 10:01	MARKET NEWS SERVICE	10 Commonwealth Pier
Weather 7:30 A.M. 66 - Clear	FISHERY PRODUCTS REPORT B-	BOŚTON 10, MASS.

BOSTON: Special Features. Daily landings of fish and shellfish at the ports of Boston, Gloucester, New Bedford, Woods Hole, and Provincetown, Mass.; Portland and Rockland, Maine; New York City; and Hampton, Va.; Point Judith, R.I.; and Stonington, Conn. Ex-vessel prices are shown for most ports. Rail arrivals of fishery products at Boston by state or province from which they were billed. Weekly holdings and "in" and "out" movement of frozen fishery products, as reported by Boston, Gloucester, Cape Cod, New Bedford, and Portland warehouses. Imports of fishery commodities through the Boston, Gloucester, and Portland ports. Prices at processors' level for frozen fishery products; and brokers' prices for fishery byproducts. (Daily report, 2 to 6 pages. Monthly report, 23 pages. Annual report, 52 pages. Mimeographed.)

Tides Thursday
Sandy Hook E. S. T.
High A. M. P. M.
2.52 3.26

Weather 8 a.m.

Partly cloudy 66

UNITED STATES DEPARTMENT OF THE INTERIOR
BUREAU OF COMMERCIAL FISHERIES
Division of Resource Development
MARKET NEWS SERVICE

Four Pages - 1 Tel. DI 4-4560 TWX: NY 1-1809 155 John Street

FISHERY PRODUCTS REPORT N -

NEW YORK 38, N. Y.

NEW YORK: Special Features. Daily receipts of salt-water fishery products at the Fulton Fish Market by products, point of origin, and method of shipment. Daily wholesale prices of fresh- and salt-water fishery products. Weekly holdings and "in" and "out" movement of frozen fishery products, as reported by New York City and New Jersey cold-storage warehouses. Imports of fishery commodities into the New York Customs District. Prices at wholesale level for frozen fishery products; brokers' prices for fishery byproducts; brokers' prices of selected canned fishery products. (Daily report, 2 to 6 pages. Monthly report, 22 pages. Annual report, 35 pages. Mimeographed.)

Tel. PARK 3-3360 TELETYPE HPT. 80 18 S. King Street Hampton, Virginia UNITED STATES DEPARTMENT OF THE INTERIOR
BUREAU OF COMMERCIAL FISHERIES
Division of Resource Development
MARKET NEWS SERVICE

Two Pages - Page 1 Weather - 7:30 a.m. 72° Clear

FISHERY PRODUCTS REPORT H-

HAMPTON: Special Features. Daily landings of fishery products in the Virginia areas of Hampton Roads, Lower Northern Neck, and Eastern Shore; The Maryland areas of Crisfield, Ocean City, and Cambridge; and North Carolina areas of Atlantic-Beaufort-Morehead City, Pamlico County, Southport, and Englehard. Daily reports of prices for Chesapeake Bay species at New York City. Monthly holdings and freezings of fishery products for the cold-storage warehouses in Maryland, Virginia, and the District of Columbia. Receipts and whole-sale prices of fresh fish and shellfish at Baltimore. Brokers' prices for fishery byproducts. (Daily report, 2 to 6 pages. Monthly report, 4 pages. Annual report, 46 pages. Mimeographed.)

Tel. EXpress 2411 Extension 6151 TWX No. 459 609-611 Federal Bldg. 600 South Street New Orleans 12, La. UNITED STATES DEPARTMENT OF THE INTERIOR
BUREAU OF COMMERCIAL FISHERIES
Division of Resource Development
MARKET NEWS SERVICE

Two Pages - 1 Weather - 7:30 a.m. 71° Cloudy Tuesday

FISHERY PRODUCTS REPORT O -

NEW ORLEANS: Special Features. Landings of shrimp by species and size, oysters, and other principal species as reported by producers, wholesalers, commission merchants, and canners in important producing areas in the Gulf States. Weekly canned pack of canned shrimp, oysters, and crabmeat. Daily and weekly "in" and "out" movement and holdings of shrimp as reported by cold-storage warehouses in the Gulf States. Prices on the wholesale French Market in New Orleans. Imports of fish and shellfish products through Brownsville and Port Isabel, Texas; and New Orleans Customs District Brokers' prices for fishery byproducts; ex-vessel prices for shrimp at selected ports. (Daily report, 2 to 4 pages. Monthly report, 13 pages. Annual report, 35 pages. Mimeographed.)

Post Office Building San Pedro, California Tel. TErminal 2-5354 TELETYPE ZA 8034 Moon Phase First Quarter - May 15

## UNITED STATES DEPARTMENT OF THE INTERIOR BUREAU OF COMMERCIAL FISHERIES Division of Resource Development MARKET NEWS SERVICE

Two Pages - 1
Thurs., May 7, 1959
Weather 8:00 a. m.
65° - Partly cloudy
with haze

FISHERY PRODUCTS REPORT P -

SAN PEDRO: Special Features. Daily landings in California of sardines by areas. Landings of market fish for the San Pedro, Santa Monica, San Diego, and Eureka areas. Weekly reports of tuna receipts by southern California canneries. Daily purse-seine and mackerel fishery landings at San Pedro-Long Beach. Monthly production and pack of canned sardines, tuna, mackerel, and other important species, and the production of fish meal and fish oils in California. Monthly freezings and holdings of fishery products, as reported by California cold-storage warehouses. Imports of fishery products and byproducts through California and Arizona Customs Districts. Weekly frozen shrimp prices and other frozen specialties; canned fish prices as reported by brokers; brokers' prices for fishery byproducts. Ex-vessel prices for tuna and sardines. (Daily report, 2 to 6 pages. Monthly report, 14 pages. Annual report, 42 pages. Mimeographed.)

Tel. Maine 2-0740 or 1 TELETYPE SE - 211 Pier 42, South Seattle 4, Washington UNITED STATES DEPARTMENT OF THE INTERIOR
BUREAU OF COMMERCIAL FISHERIES
Division of Resource Development
MARKET NEWS SERVICE

Two Pages - Page 1 Weather at 8:00 a.m. 50 Raining

FISHERY PRODUCTS REPORT S-

SEATTLE: Special Features. Daily receipts and ex-vessel and wholesale prices of fishery products at Seattle, and landings by the salmon and halibut fleets at Seattle, British Columbia ports, and Alaska ports. Weekly detailed reports on the pack of canned salmon in Alaska during the canning season. Periodic reports on the production of canned and cured fishery products and byproducts in each of the Pacific Coast States and British Columbia. Monthly freezings and holdings of fish and shellfish in Oregon, Washington, and Alaska cold-storage warehouses. Imports of fishery products through the Washington Customs District. Daily landings and imports for the Astoria area of Oregon. Weekly canned salmon and other canned fishery products prices at Seattle as reported by brokers; fishery byproducts prices as reported by brokers. (Daily report, 2 to 4 pages. Monthly report, 9 pages. Annual report, 42 pages. Mimeographed.)

Tel. Randolph 6-2183 or 4 TWX CG - 1426 565 W. Washington St. Chicago 6, Illinois UNITED STATES DEPARTMENT OF THE INTERIOR
BUREAU OF COMMERCIAL FISHERIES
Division of Resource Development
MARKET NEWS SERVICE

Two Pages - 1 Thur., May 7, 1959 WEATHER at 7:30 a.m. 50 - Mostly Sunny

FISHERY PRODUCTS REPORT C-

CHICAGO: Special Features. Daily truck, express, and freight receipts of fresh- and salt-water fishery products at Chicago by species and point of origin. Daily supply, market conditions, and wholesale prices of fresh fishery products at Chicago. Prices at wholesale for frozen fishery products; brokers' prices for fishery byproducts. Weekly holdings and "in" and "out" movement of fishery products as reported by Chicago cold-storage warehouses. (Daily report, 2 to 4 pages. Monthly report, 12 pages. Annual report, 64 pages. Mimeographed.)

#### ADDITIONAL SOURCES OF FISHERY STATISTICAL INFORMATION

#### DEPARTMENT OF AGRICULTURE, AGRICULTURAL MARKETING SERVICE:

- Agricultural Statistics. -- An annual summary of statistics on production and trade in agricultural and related products. Contains a section on fisheries.
- <u>Cold Storage Report</u>. -- A monthly report showing movement and holdings of principal food commodities, including fish, throughout the country.
- National Food Situation. -- A quarterly summary of food-marketing conditions for the United States. Contains a section on fisheries.
- Consumption of Food in the United States. -- Agriculture Handbook No. 62 and Annual Supplements. An annual report containing statistics on the supply and distribution of food including per capita consumption of food by group. Contains data on fisheries.

#### DEPARTMENT OF COMMERCE. BUREAU OF CENSUS:

- <u>Canned Food Report</u>. -- Estimates of distributors stocks a monthly report on stocks of canned vegetables, fruits, juices, and Maine sardines, held by distributors.
- U. S. Imports of Merchandise for Consumption. -- Report FT 110. A monthly report containing statistics on imports, by commodity and country of origin.
- U. S. Exports of Domestic and Foreign Merchandise. -- Report FT 410. A monthly report containing statistics on exports, by commodity and country of destination.
- <u>Facts for Industry, Fats and Oils.--A monthly statement on factory production and stocks,</u> and consumption of animal and vegetable fats and oils, also a quarterly statement of quantity used in various processes.
- Animal and Vegetable Fats and Oils. -- An annual summary of factory production, stocks, imports, exports, and consumption.
- Statistical Abstract of the United States. -- An annual summary of statistics on population, trade, production, finance, and numerous other subjects, with a section devoted to fish and the fishing industry.

#### DEPARTMENT OF COMMERCE, BUREAU OF FOREIGN COMMERCE:

<u>Foreign Commerce Weekly.</u>—A textual and statistical report by country, industry, and commodity, prepared in the interest of foreign trade.

#### DEPARTMENT OF THE INTERIOR, U. S. FISH AND WILDLIFE SERVICE:

The following partial listing of the Service's Publication Series is presented for the information of interested persons or organizations. Although many of these publications are not of a statistical nature, the majority are additional sources of fishery statistical information.

- <u>Fishery Bulletins.</u>—A series comprised of technical reports of fundamental scientific investigations, of primary interest to naturalists and researchers, relating to the biology of fishes and other aquatic animals. These reports include monographs, and reports of studies of distribution, migration, life history, and ecology (including oceanography and limnology) of aquatic organisms and populations thereof, contributions to the theory and methodology of fishery research, and papers on the scientific basis of fishery management.
- <u>Fishery Leaflets</u>. -- These are used as correspondence aids in giving information on fishes and fisheries frequently requested by correspondents.
- <u>Fishery Circulars</u>. -- This is a series which includes popular and semitechnical publications, of general or regional interest, intended to aid conservation and the management of fishery resources.
- Research Reports. -- A series comprised of technical papers giving the final results of scientific investigations -- biological, technological, and economic -- of primary concern to those who would apply the results. These papers include reports on stream surveys, fish-cultural or stocking methods, fishery economics, technology, nutrition, and pharmacology, advances in shellfish culture and other methods applicable to fish and wildlife management in general.
- <u>Special Scientific Reports</u>. -- A series comprised of preliminary reports, progress reports, and reports of results of investigations of restricted scope relating to fishes and fisheries. The series is intended to aid or direct management or utilization practices, and as guides for administrative or legislative action.
- <u>Statistical Digests.</u> -- A series comprised of annual statistical summaries, chiefly tabular, but usually with explanatory text, relating to the fishery resources. See page 18.
- <u>Available Leaflets on Fisheries, (Fishery Leaflet 9).--</u> This publication is a list of fishery publications available free-of-charge from the Office of Information, U. S. Fish and Wildlife Service, Washington 25, D. C.

#### DEPARTMENT OF LABOR, BUREAU OF LABOR STATISTICS:

- Wholesale (Primary Market) Price Index and Economic Sector Index; Prices and Price Indexes for Individual Commodities. -- A monthly index showing primary market prices, or those prevailing at commodity exchanges.
- <u>Consumer Price Index.</u>—A monthly textual and statistical report showing average changes in retail prices of foods, apparel, rent, and services purchased by wage earners and lower-salaried workers in large cities.
- <u>Retail Food Prices by Cities.</u> -- A monthly statistical report showing the retail prices of principal articles of food by cities.

#### THE NATIONAL ARCHIVES:

<u>Federal Register.</u>—Daily publication containing regulatory orders issued by all Government agencies. Available by subscription from the Superintendent of Documents, U.S. Government Printing Office, Washington 25, D.C.

#### TARIFF COMMISSION:

Halifax, N. S., Canada.

Periodic Reports. -- Includes studies on specific fisheries or fishery problems.

#### TREASURY DEPARTMENT, BUREAU OF CUSTOMS:

Import of Commodities Having Quota Limitations. -- Monthly release containing data on imports of fresh or frozen filleted groundfish, including ocean perch, and canned tuna in brine.

#### INTERSTATE COMPACT COMMISSIONS

ATLANTIC STATES MARINE FISHERIES COMMISSION, 22 West First St., Mount Vernon, N. Y.

GULF STATES MARINE FISHERIES COMMISSION, 931 Canal St., New Orleans 16, Louisiana.

PACIFIC MARINE FISHERIES COMMISSION, 340 State Office Building, 1400 Southwest Fifth Ave., Portland 1, Oregon.

#### INTERNATIONAL

- FOOD AND AGRICULTURE ORGANIZATION OF THE UNITED NATIONS, Viale delle Terme di Caracalla, Rome, Italy:
- <u>Yearbook of Fisheries Statistics.</u> -- A summary of statistics on production and foreign trade in world fisheries, issued every 2 years.
- World Fishery Abstracts. -- A bimonthly review of technical literature on fisheries and related industries.
- Periodic Reports. -- Include studies of specific fisheries and fishery problems.
- INTER-AMERICAN TROPICAL TUNA COMMISSION, c/o Scripps Institute of Oceanography, La Jolla, California.
- INTERNATIONAL COMMISSION FOR THE NORTHWEST ATLANTIC FISHERIES, Forrest Building,
- INTERNATIONAL NORTH PACIFIC FISHERIES COMMISSION, University of British Columbia, Vancouver, B. C., Canada.

- INTERNATIONAL PACIFIC HALIBUT COMMISSION, Fisheries Hall No. 2, University of Washington, Seattle 5, Washington.
- INTERNATIONAL PACIFIC SALMON FISHERIES COMMISSION, Dominion Building, New Westminster, B. C., Canada.
- INTERNATIONAL WHALING COMMISSION, Fisheries Department, 3 Whitehall Place, Westminister, London, S W I, England.
- GREAT LAKES FISHERY COMMISSION, 1319 North University Ave., Ann Arbor, Michigan.
- NORTH PACIFIC FUR SEAL COMMISSION, U. S. Department of Interior, Bureau of Commercial Fisheries, Washington 25, D. C.

#### NONGOVERNMENTAL

- AMERICAN SEAFOOD DISTRIBUTORS ASSOCIATION, 821 Fifteenth St., N. W., Washington 5, D. C.
- NATIONAL CANNERS ASSOCIATION, 1133 Twentieth St., N. W., Washington 9, D. C.
- NATIONAL FISHERIES INSTITUTE, 1614 Twentieth St., N. W., Washington 9, D. C.
- THE OYSTER INSTITUTE OF NORTH AMERICA, 6 Mayo Ave., Bay Ridge, Annapolis, Maryland.
- SHRIMP ASSOCIATION OF THE AMERICAS, Pan American Building, 1055 East Elizabeth St., Brownsville, Texas.
- More detailed information regarding nongovernmental organizations is available from Fishery Leaflet 254, titled <u>List of Fishery Associations in the United States</u>.

#### FISHERY MARKET NEWS OFFICES

Boston 10, Mass.	J. J. O'Brien, Rm. 10, Commonwealth Pier,	
	TWX BS 130	Liberty 2-1513 - 4
New York 38, N. Y.	T. J. Risoli, 155 John St., TWX NY 1-1809	Digby 4-4560
Hampton, Va.	W. N. Kelly, Box 447, 18 S. King Street,	
	TWX Hampton, Va. 80	Park 3-3360
New Orleans 12, La.	P. DiMarco, 609 Federal Building,	Express 2411,
	TWX NO 459	Ext. 6151
San Pedro, Calif.	V. J. Samson, P. O. Building	
	TWX ZA 8034	Terminal 2-5354
Seattle 4, Wash.	C. M. Reardon, Pier 42, South	
	TWX SE 211	Maine 2-0740 - 1
Chicago 6, Ill.	G. A. Albano, Rm. 618, 565 W. Washington	Randolph 6-2183
ka a Ta	Street, TWX CG 1426	or 6-2184

#### FISHERY STATISTICAL OFFICES

Rockland, Maine
W. Boothbay Harbor, Me.
Portland, Maine
Gloucester, Massachusetts
New Bedford, Massachusetts
Provincetown, Massachusetts
Warren, R. I.

Bayport, L. I., N. Y. Toms River, N. J.

Annapolis, Maryland Salisbury, Maryland

Weems, Virginia
Beaufort, N. C.
Charleston, S. C.
Brunswick, Georgia

Miami 49, Florida

Key West, Florida Fort Meyers, Forida

Tampa 10, Florida

Apalachicola, Florida
Bayou LaBatre, Alabama
Ocean Springs, Miss.
Milan, Tennessee
New Orleans 12, La.

Empire, La.
Houma, La.
Galiano, La.
Morgan City, La.
Galveston, Texas
Aransas Pass, Texas
Brownsville, Texas
Freeport, Texas

San Pedro, California Astoria, Oregon Seattle 4, Washington

Ann Arbor, Michigan

R. C. Barnard, 457 Main Street D. A. McKown, P. O. Box 33 T. Walsh, Custom House D. L. Hoy, P. O. Building J. V. Mahoney, Custom House A. A. Autin, P. O. Building W. J. Murphy, Room 205, P. O. Building C. T. Smith, P. O. Box 815 E. A. LoVerde, Room 2, P. O. Building, Box 143 W. Brey, 800 Dreams Landing R. H. Wilson, P. O. Building, Box 885 James Wharton C. D. Stewart, U. S. Fisheries Lab. Melvin Low, Custom House V. L. Strock, Federal Building, Room 303, Box 877 Lloyd E. Johnson, No. 1 Richenbacker Causeway C. T. Witt, Room 317, P. O. Bldg. J. Naughton, Kramer's Dock, Foot of Carson Street E. J. Barry, 1508 Lucas Dr. Hookers Point P. E. Thompson, P. O. Box 362 B. G. Thompson, P. O. Box 591 H. G. Hague, P. O. Box 218 W. E. Giles, P. O. Box 379 G. W. Snow, Room 609, Federal Building J. Mercer, Jr., 832 Ave. F-Westwego C. G. Dunn, 59 Leona Street M. Duet, P. O. Box 162 D. P. Delaune, 1004 Front Street J. W. Morgan, Rm., 209, 1927 Ave. E. C. E. Nickerson, P. O. Box 174 W. W. Schiwetz, P. O. Box 467 D. R. Hoogland, P. O. Box 2533, Velasco, Texas Orman Farley, P. O. Building E. E. Poysky, 342 - 11th Street F. M. Wood, Pier 42, South

Lyric 4-5969 164 (Home) Spruce 2-3362 3420 Wyman 3-6972 868 Cherry 5-2224 Bayport 8-3687 Diamond 9-3533 Colonial 3-9184 Pioneer 9-6109 Idlewood 8-3672 Park 8-4968 Raymond 2-4783 Amherst 5-2152 EM 1-2595 Cypress 4-1921 Edison 4-9361

Tampa 4-3906 Oliver 3-5000 Taylor 6-4602 Trinity 5-5345 None Express 2411, Ext. 6151 None

Upland 2-3321 2-2255 (Home) 3608 (Home) 2-7642

2-7642 Plaza 8-3787 Lincoln 6-1714

Belmont 3-4551 Terminal 2-5354 FA 5-5531 Main 2-0740, 2-0741

Normandy 2-5529

R. G. Personius, 920 North Main St.

#### TO OBTAIN FISHERY STATISTICAL PUBLICATIONS

#### Current Fishery Statistics

The current fishery statistical reports listed on the reverse of this sheet are mailed free to interested persons and organizations. To receive any of these reports, detach this sheet, fill in name and address below, indicate desired bulletins in the space provided, and mail to:

Office of Information U. S. Fish and Wildlife Service, Washington 25, D. C.

#### Statistical Digests

A limited number of Statistical Digests are made available each year for free distribution to Government Agencies, research organizations, state fishery departments, and other groups having special interests in fishery statistics. Persons or organizations not meeting these qualifications can purchase copies of the Digests from:

Superintendent of Documents, U. S. Government Printing Office, Washington 25, D. C.

#### Fishery Products Reports

To obtain the Fishery Products Reports published by any of the Bureau's Fishery Market News offices, a request should be mailed to the particular office--see page 26 for addresses.

CHECK ON REVERSE.	SEND WHOLE SHEET		
Name			
Street			
City		Zone	
State			

#### CHECK DESIRED PUBLICATIONS

The following are issued only as annual bulletins:

- Fisheries of the United States ( ) SA-1 (A Preliminary Review) - Fishery Leaflet 393 ( ) SA-2 Fisheries of the United States New England Fisheries ( ) SA-3 ( ) SA-4 Middle Atlantic Fisheries ( ) SA-5 Chesapeake Fisheries South Atlantic Fisheries ( ) SA-6 ( ) SA-7 Gulf Fisheries ( ) SA-8 Pacific Coast States Fisheries ( ) SA-9 Great Lakes Fisheries ( ) SA-10 Mississippi River Fisheries ( ) SA-11 Alaska Fisheries ( ) SA-12 Packaged Fish ( ) SA-13 Canned Fish and Byproducts ( ) SA-14 Manufactured Fishery Products Imports and Exports of Fishery Products ( ) SA-15
- The following bulletins are issued as indicated:
  - ( ) SA-16 Frozen Fish Report -- Preliminary (Monthly) ( ) SA-17 Frozen Fish Report (Monthly and Annual) ( ) SA-18 Fish Meal and Oil (Monthly and Annual) ( ) SA-19 Fish Sticks and Portions (Quarterly and Annual) ( ) SM-1 Maine Landings (Monthly and Annual) ( ) SM-2 Massachussetts Landings (Monthly and Annual) ( ) SM-3 Rhode Island Landings (Monthly and Annual) ( ) SM-5 New York Landings (Monthly and Annual) ( ) SM-6 New Jersey Landings (Monthly and Annual) ( ) SM-7 Maryland Landings (Monthly and Annual) ( ) SM-8 Virginia Landings (Monthly and Annual) ( ) SM-9 North Carolina Landings (Monthly and Annual) ( ) SM-10 South Carolina Landings (Monthly and Annual) ( ) SM-11 Georgia Landings (Monthly and Annual) ( ) SM-12 Florida Landings (Monthly and Annual) ( ) SM-13 Alabama Landings (Monthly and Annual) ( ) SM-14 Mississippi Landings (Monthly and Annual) ( ) SM-15 Louisiana Landings (Monthly and Annual) ( ) SM-16 Texas Landings (Monthly) ( ) SM-17 Washington Landings (Annual) ( ) SM-18 Oregon Landings (Annual) ( ) SM-19 California Landings (Monthly and Annual) ( ) SM-20 Hawaii Landings (Annual) ( ) SM-21 Ohio Landings (Monthly) ( ) SM-22 Minnesota Landings (Monthly and Annual) ( ) SM-24 Shrimp Landings (Monthly and Annual) ( ) 128-D Commercial Fisheries Review (Monthly) - Commercial Fisheries Outlook (Quarterly)

### MAJOR COMMERCIAL FISHERIES

#### WITH DATA ON

#### RESEARCH EXPENDITURES

#### WHAT IS RED TIDE?

Red Tide is the popular name for the colored water and mass fish kills that have occurred off the Gulf coar of Florida, Texas, and Mexico, as a ult of overgrowth of a microscopic marine organism known as Gymnodinium brevis.

Red Tide waters are not always red, nor is Red Tide directly associated with tidal action. The name comes from a muddy, reddish reflection sometimes seen the sun's rays hit water laden with a great concentration of G. brevis.

- 6. brevis was first identified in 1947, after a severe outbreak killed many fish and attracted popular and scientific interest the world over. It is classed scientifically as a dinoflagellate, from two tiny flagella (whips), one wrapped stringlike at its midsection and the other extending like a tail from its soft body, or cell. It can propel itself short distances, but depends on currents for long-distance traveling.
- G. brevis, which is part plant and part animal, is thought to be posent along the coast in small numbers not the time. Scientists studying Red Tide believe that special conditions of water and weather cause it to 'bloom' or multiply to immense concentrations and release a poison into the water. This poison seems to act like a neurotoxin; it partially paralyzes and ultimately kills fish and some other forms of marine life.

#### WHAT CAN I DO ABOUT RED TIDE?

The most important thing you can do t jeep'the Red Tide program going is to maintain interest in the work of the research agencies and to keep informed about the progress being made.

If you find conditions in your area that you think might indicate a Red Tide outbreak, get in touch with the U. S. Fish and Wildlife Service Field Station at Naples, Florida.



FOR FURTHER RED TIDE INFORMATION WRITE:

FISH AND WILDLIFE SERVICE U. S. DEPARTMENT OF THE INTERIOR NAPLES, FLORIDA