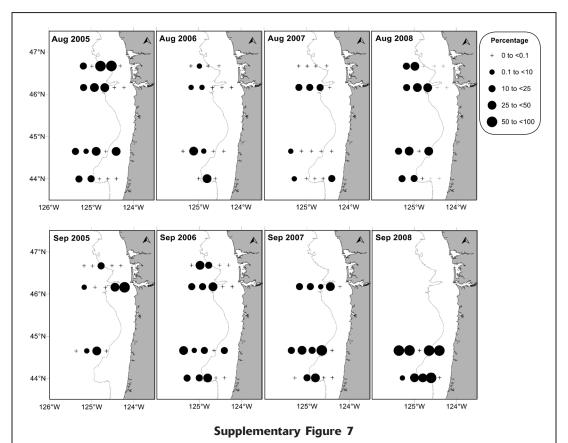
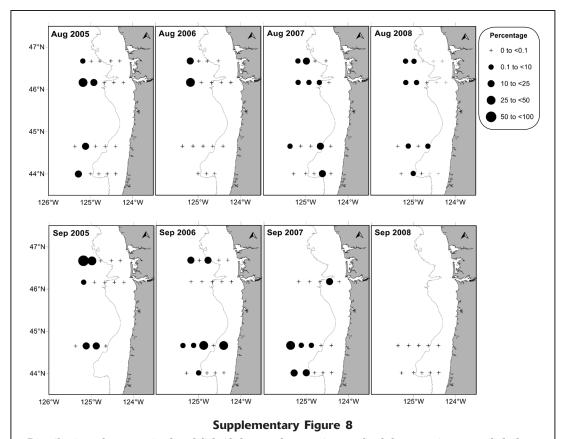
Fishery Bulletin 116(3–4)

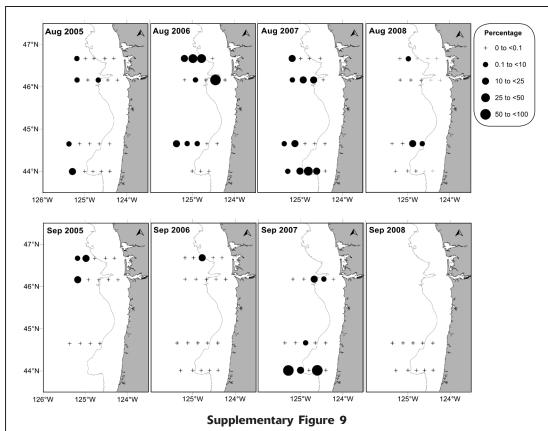


Distribution of redstripe rockfish (*Sebastes proriger*) at each of the 5 stations sampled along 4 transects off Oregon and Washington in August and September 2005–2008. The size of circles indicates the percentage of total samples analyzed for genetics at each station.



Distribution of greenstriped rockfish ($Sebastes\ elongatus$) at each of the 5 stations sampled along 4 transects off Oregon and Washington in August and September 2005–2008. The size of circles indicates the percentage of total samples analyzed for genetics at each station.

10 Fishery Bulletin 116(3–4)



Distribution of rosethorn rockfish (Sebastes helvomaculatus) at each of the 5 stations sampled along 4 transects off Oregon and Washington in August and September 2005–2008. The size of circles indicates the percentage of total samples analyzed for genetics at each station.